

Corrigendum: The Research Progress of Direct KRAS G12C Mutation Inhibitors

Ai Yang, Min Li* and Mingzhi Fang

frontiers

Department of Oncology, Nanjing Hospital of Chinese Medicine Affiliated to Nanjing University of Chinese Medicine, Nanjing, China

Keywords: KRAS mutation, targeted drugs, oncogene, inhibitor, oncology

A Corrigendum on

REFERENCES

The Research Progress of Direct KRAS G12C Mutation Inhibitors

by Yang, A., Li, M., and Fang, M. (2021). Pathol. Oncol. Res. 27:631095. doi: 10.3389/pore.2021. 631095

In the original article, there were mistakes in the legend for all of the figures as published. The source of the pictures cited in the article were not included. The correct legends appear below.

The sources for the figures have been added to the reference list, and the reference numbering has been updated to accommodate this. The new references are appear below.

The authors apologize for this error and state that authorization has been obtained from the author of each picture, and this does not change the scientific conclusions of the article in any way. The original article has been updated.

OPEN ACCESS

Edited and reviewed by:

József Timar, Semmelweis University, Hungary

*Correspondence:

Min Li doctorlimin@163.com

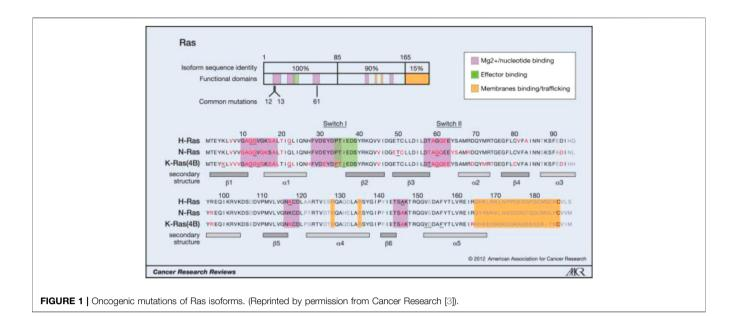
Received: 09 December 2021 Accepted: 29 December 2021 Published: 24 February 2022

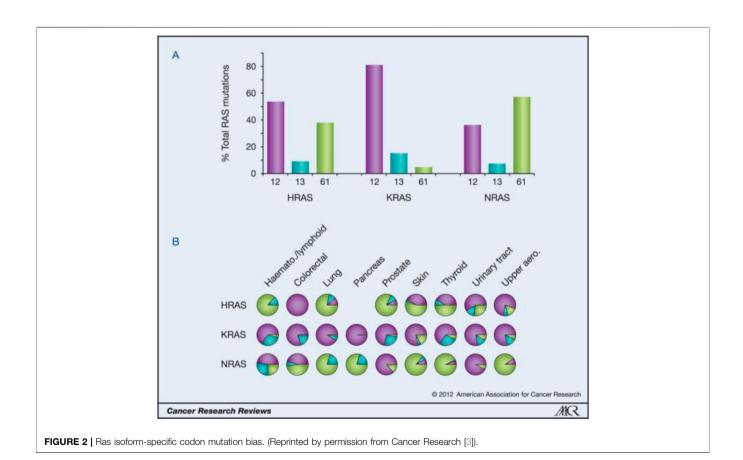
Citation:

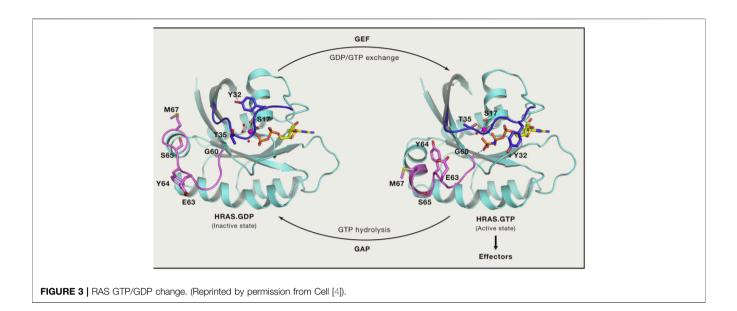
Yang A, Li M and Fang M (2022) Corrigendum: The Research Progress of Direct KRAS G12C Mutation Inhibitors. Pathol. Oncol. Res. 27:1610250. doi: 10.3389/pore.2021.1610250

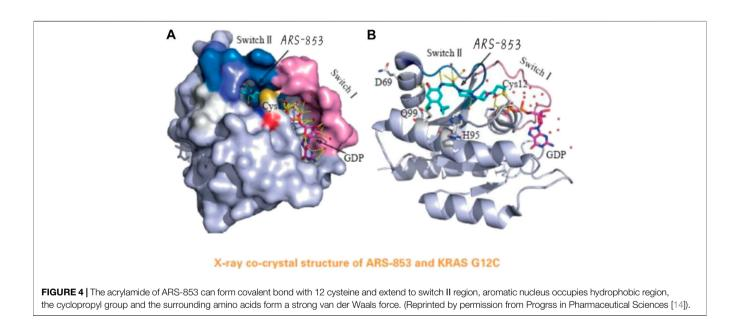
- 3. Prior IA, Lewis PD, and Mattos C. A Comprehensive Survey of Ras Mutations in Cancer. *Cancer Res* (2012) 72(10):2457–67. doi:10.1158/0008-5472.can-11-2612
- 4. Simanshu DK, Nissley DV, and Mccormick F. RAS Proteins and Their Regulators in Human Disease. Cell (2017) 170(1):17.
- 14. Huili L, Fei J, Jiwei R, Tao L, Yadong C. Research Advances on KRAS and Its Inhibitors. *Acta Pharmaceutica Sinica* (2020) 44(1):43–55.
- 20. Xin L, Yijun W, and Pingyu L. Recent Advancement In Targeting The KRASG12C Mutant For Cancer Therapy. Acta Pharmaceutica Sinica (2021) 56(2):374–82.
- Fell JB, Fischer JP, Baer BR, Blake JF, Bouhana K, Briere DM, et al. Identification of the Clinical Development Candidate MRTX849, a Covalent KRASG12C Inhibitor for the Treatment of Cancer. J Med Chem (2020) 63(13):6679–93. doi:10.1021/ acs.jmedchem.9b02052
- Tran TH, Alexander P, Dharmaiah S, Agamasu C, and Balius TE. The Small Molecule BI-2852 Induces A Nonfunctional Dimer Of KRAS Proc National Academy Sci. (2020) 117(7).

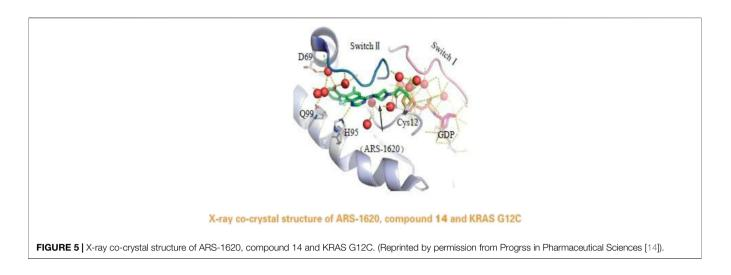
Copyright © 2022 Yang, Li and Fang. This is an open-access article distributed under the terms of the Creative Commons Attribution License (CC BY). The use, distribution or reproduction in other forums is permitted, provided the original author(s) and the copyright owner(s) are credited and that the original publication in this journal is cited, in accordance with accepted academic practice. No use, distribution or reproduction is permitted which does not comply with these terms.

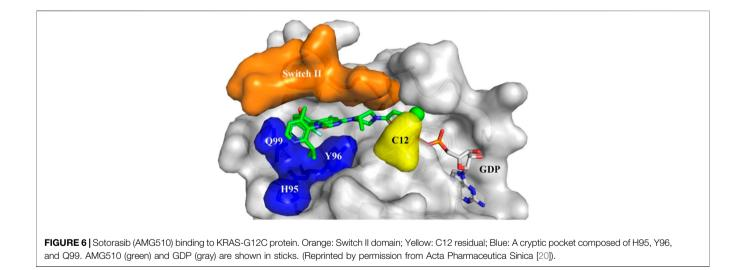


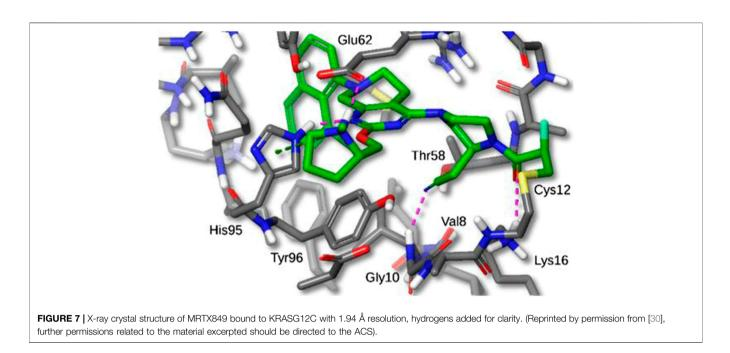












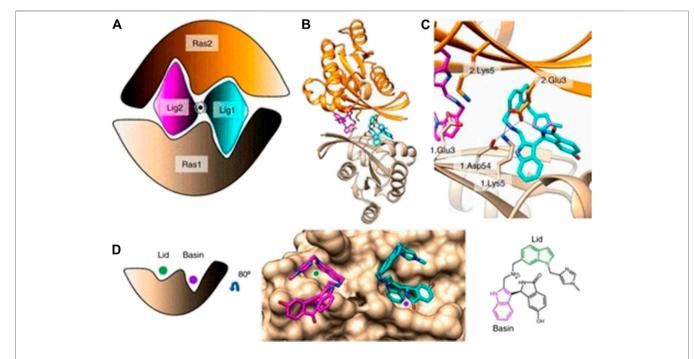


FIGURE 8 (A) Cartoon of BI-2852 KRAS dimer. Lig1 (cyan) and Lig2 (magenta) interact with both Ras1 (beige) and Ras2 (orange). (B) KRAS (ribbons) and key side chains are shown. (C) Zoom-in of the binding site: salt-bridge interactions shown (dashed lines). (D) Lid (green) and Basin (purple) are indicated on Ras1. Both Lig1 and Lig2 are shown on Ras1. The indole rings, colored green and purple, engage the Lid and Basin, respectively. (Reprinted by permission from Proc Natl Acad Sci U S A [33]).